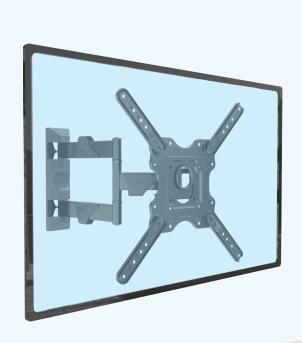
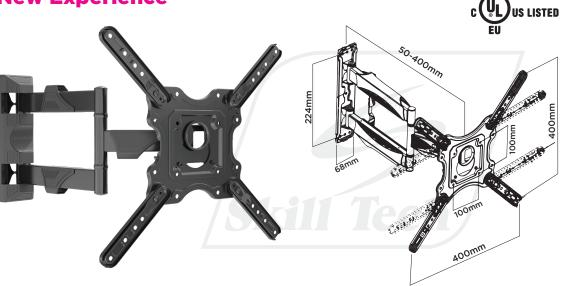
Full-motion LED/LCD/Curved TV Wall Mount For most 32" ~ 55"













+90°~-90°

Screen Size 32"~55"



50-400mm

Profile to Wall Weight Capacity 27 Kg

()



Screen Rotation

VESA Compatib**l**e

+4°~-4°

400x400

Cable

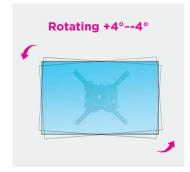


Management

+8° ~ -5°



Pull Out $\operatorname{\mathsf{Holds}}\nolimits$ your TV and move forward / backward according to your preference.



Screen Rotation Screen rotation is available the level adjustment of the screen.



Tilting Tilt reduce the glare of overhead lights or if your monitor is too high and can't be adjusted to your eye level.



Swivel

Flat/Curved TV wall mount, but it also allows for you to move your TV horizontally to the left